

























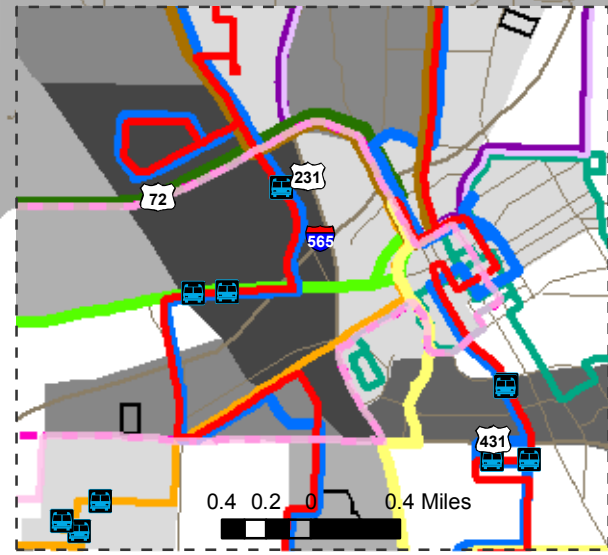
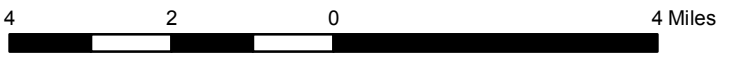
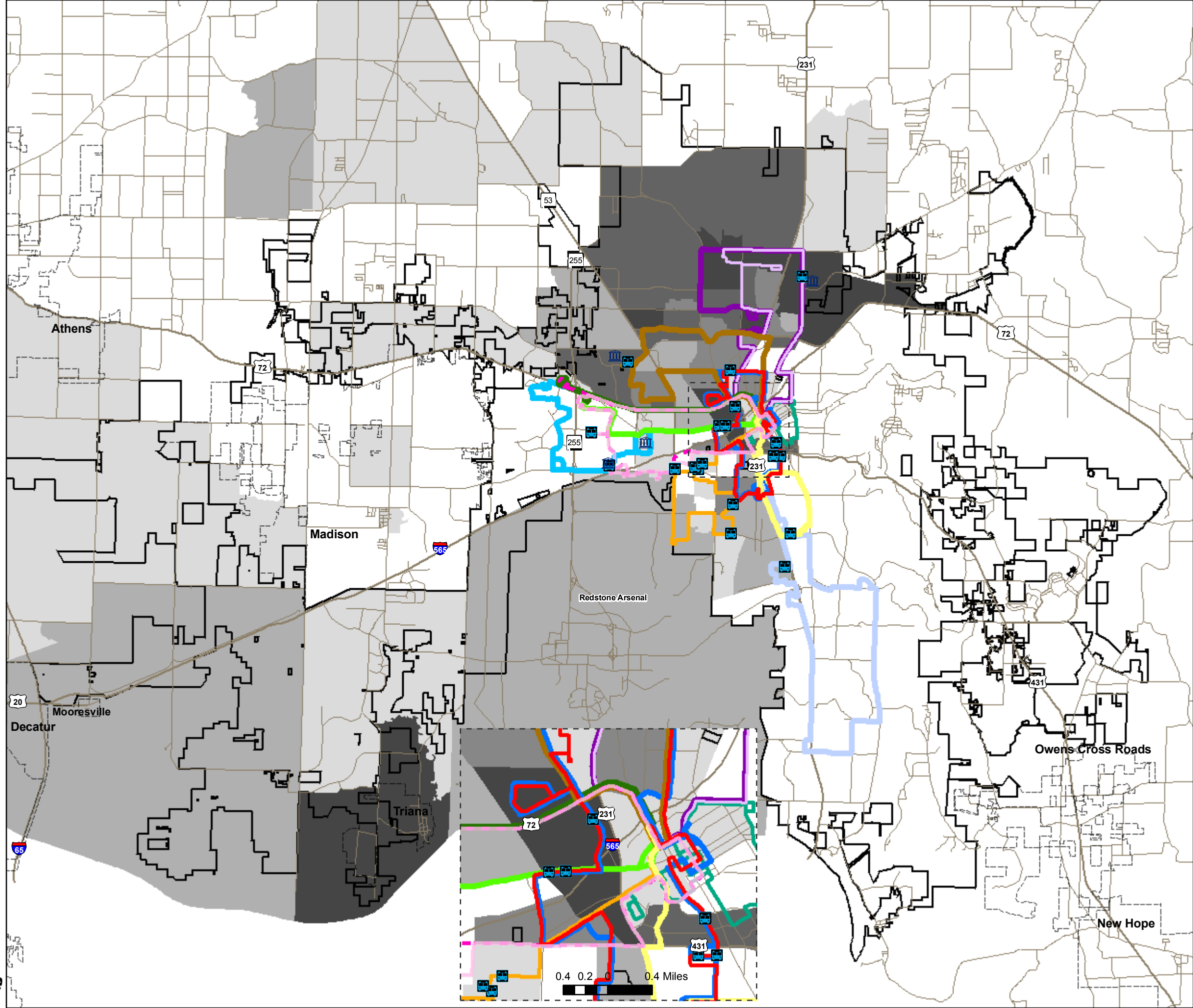
Title VI Service Standards & Policies

Minority

-  Bus Stop with Shelter
-  University
-  Roads
-  Red Coreloop
-  Blue Coreloop
-  Route 3
-  Route 4
-  Route 5
-  Route 6
-  Route 7
-  Route 8
-  Route 9
-  Route 10
-  Route 12
-  Mon.-Fri. Tourist Loop
-  Sat. Tourist Loop
-  Downtown Trolley
-  Other Cities
-  Huntsville

Minority Population => 27.9%

-  29% - 41.87%
-  41.88% - 55.83%
-  55.84% - 69.79%
-  69.8% - 83.75%
-  83.76% - 97.72%



Created: March 2009